

Maybank All-Weather Quantitative Fund





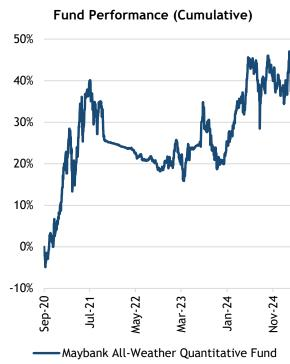
Morningstar Rating as of 28-02-25

*Please refer to the Important Information section for the disclosure.

INVESTMENT OBJECTIVE

The investment objective of the Fund is to provide capital growth through investments in a portfolio of equities listed mainly in the Asia(ex-Japan) markets.

,	. ,
FUND FACTS	
Fund Manager	Robin Yeoh/ Mark Chua
Fund Inception Date	2 September 2020
Subscription Mode	Cash/SRS
Minimum Investment	Retail: SGD1,000/USD1,000 Institutional: SGD100,000/USD100,000
Sales Charge	Up to 5%
Management Fee	Retail: 1.5% p.a.
	Institutional: 1.0% p.a.
Dealing Frequency	Daily
Fund Size (AUM)	SGD 6.33m (as of 28 th February 2025)
ISIN Codes	Class A - Accumulation USD Acc: SGXZ25267139 SGD Acc: SGXZ87642013 Class I USD: SGXZ45965498 SGD: SGXZ41561846
Bloomberg Tickers	MAQWAAU SP (Class A - USD Acc) MAWQAAS SP (Class A - SGD Acc) MAWQINU SP (Class I - USD) MAWQINS SP (Class I - SGD)



Source: Bloomberg as of 28th February 2025 Performance based on Class I - USD

PERFORMANCE Class I - USD		PERFORMANCE Class A - SGD	
Returns	Portfolio	Returns	Portfolio
1 month	-0.54%	1 month	-1.06%
3 months	-1.19%	3 months	-0.73%
6 months	-2.30%	6 months	0.81%
Year-to-date (YTD)	-0.40%	Year-to-date (YTD)	-1.62%
1 year	3.39%	1 year	3.14%
3 year p.a.	3.53%	3 year p.a.	2.76%
Since inception p.a. (Incepted on 2 September 2020)	7.32%	Since inception p.a. (Incepted on 2 September 2021)	1.95%

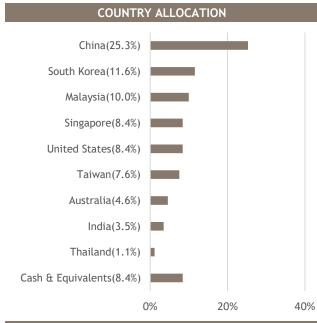


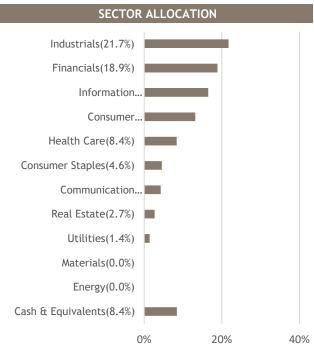
Maybank All-Weather Quantitative Fund



INVESTMENT OBJECTIVE

The investment objective of the Fund is to provide capital growth through investments in a portfolio of equities listed mainly in the Asia(ex-Japan) markets.





TOP 10 HOLDINGS	
HANWHA AEROSPACE CO LTD	2.2%
PHARMARESEARCH CO LTD	1.8%
SPROUTS FARMERS MARKET INC	1.6%
ITMAX SYSTEM BHD	1.6%
XIAOMI CORP-CLASS B	1.4%
CONTEMPORARY AMPEREX TECHN-A	1.4%
APPLOVIN CORP-CLASS A	1.4%
ALIBABA GROUP HOLDING LTD	1.4%
TAIWAN SEMICONDUCTOR MANUFAC	1.3%
ASUSTEK COMPUTER INC	1.3%
Total	15.3%



Maybank All-Weather Quantitative Fund



FUND MANAGER'S COMMENTARY

Asian markets rose 0.2% in February as trade tensions and geopolitical tensions rose. US President Trump announced potential tariffs on Canada, Mexico and China, but subsequently delayed the tariffs pending negotiations. Peace talks for Ukraine stalled after a tense meeting between President Trump and Ukraine President Zelensky. The US announced a new "America First Investment Policy" to restrict investments from the US to China.

Market performance was mixed across the region for the month. Japan's equity markets declined 4.0% as inflation reached a two year high of 4.0%. Chinese equities rose 11.5%, driven by strong earnings reports from major tech companies like Alibaba. In the US, growing uncertainty about the impact of President Trump's tariffs agenda weighed on both corporate and consumer sentiment as the S&P 500 declined 1.4%. Bonds outperformed equities as concerns about slowing US growth started to emerge.

Outlook and Strategy

The fund returned -0.5% in February, as gains in South Korea and China were offset by losses in US and Australia. We are concerned about the potential impact of US tariffs on Canada, Mexico and China. We know from history that universal tariffs at high rates worsened the Great Depression in the 1930s. While tariff threats may be part of a negotiation strategy, we are seeing signs that corporate and consumer sentiment are weakened by the uncertainty.

Chinese equities rallied despite new investment restrictions from the US. The emergence of China's "Deepseek" Al is positive for China as it unlocks a new growth engine for the economy, but even "old economy" sectors like real estate displayed encouraging recovery in recent data. It is still early days for Chinese equities as the rally this month was led by a narrow group of cloud-computing and Al related stocks. We expect China to announce a stimulus package to offset any potential impact from US tariffs. We reduced our exposure to US equities and increased our exposure to China equities.



Maybank All-Weather Quantitative Fund



IMPORTANT INFORMATION

This document has been prepared solely for informational purposes with no consideration given to the specific investment objective, financial situation and particular needs of any specific person and should not be used as a basis for making any specific investment, business or commercial decisions. This document does not constitute (1) an offer to buy or sell or a solicitation of an offer to buy or sell any security or financial instrument mentioned in this document and (2) any investment advice or recommendation. Investors should seek financial or any relevant professional advice regarding the suitability of investing in any securities or investments based on their own particular circumstances before making any investments and not on the basis of any recommendation in this document.

Past performance is not an indication of future performance. The Fund or any underlying fund may use or invest in financial derivative instruments. Investors should note that the value of units and income from them, if any, may rise or fall. Accordingly, investors may receive less than originally invested. Investors should be aware of the risks involved when investing. Please seek clarification on the potential risks that may arise prior to any decision made to invest in any investments. Investments in fund are not deposits in, obligations of, or guaranteed or insured by Maybank Asset Management Singapore Pte Ltd. A copy of the prospectus or offering document is available and may be obtained from Maybank Asset Management Singapore Pte Ltd and its appointed distributors or our website (www.maybank-am.com.sg). Investors should read the prospectus/offering document (including risk warnings) before deciding to invest.

The opinions, analysis, forecasts, projections and/or expectations (together referred to as "Information") contained herein are inputs provided by entities within Maybank Asset Management Group which have been obtained from sources believed to be reliable and are based on the technical investment expertise. Maybank Asset Management Group makes no representation or warranty, expressed or implied that such Information is accurate, complete or verified and should not be relied to as such. The Information contained herein are published for the recipients' reference only and is subject to change without notice. Maybank Asset Management Group accepts no liability for any direct, indirect or consequential loss arising from use of this presentation. No part of this document may be distributed or reproduced in any format without the prior consent of Maybank Asset Management Group. This advertisement has not been reviewed by the Monetary Authority of Singapore.

* Morningstar Rating: © Morningstar 2025. All Rights Reserved. The information contained herein: (1) is proprietary to Morningstar and/or its content providers; (2) may not be copied or distributed; and (3) is not warranted to be accurate, complete or timely. Neither Morningstar nor its content providers are responsible for any damages or losses arising from any use of this information. Past performance is no guarantee of future results.

For more information or to obtain a copy of the prospectus:

MAMSG_enquiries@maybank.com

Tel: +65 6231 5082/ 6231 5083/ 6231 5084 Facsimile: +65 6339 1003

www.maybank-am.com.sg

Maybank Asset Management Singapore Pte Ltd 2 Battery Road #08-01 Maybank Tower Singapore 049907 Company Registration No. 200812589K